



LG-05IR4T94C-557F -T DATA SHEET

SPEC. NO.	:	SZ21122401
DATE	:	2021/12/24
REV.	:	<u>A/0</u>

Approved By:

Checked By:

Part No.	LG-05IR4T94C-557F -T	Page	1 of 9
			I C OD D000 01





Absolute Maximum Ratings at Ta=25°C

Parameter	Parameter MAX.		
Power Dissipation	175	mW	
Continuous Forward Current	100	mA	
Peak Forward Current ^{*3}	1.0	А	
Reverse Voltage	5 V		
Operating Temperature	-40 to + 85		
Storage Temperature	-45 to + 100		
Wave Soldering Condition	260 for 5 Seconds		

1. Storage

The storage ambient for the LEDs should not exceed 30 $\ensuremath{\mathbb{C}}$ temperature or 70% relative humidity.

It is recommended that LEDs out of their original packaging are used within three months.

It is recommended that LED be used in 168hrs after opening the package, If extended, use 70 5 before baking more than 12hrs.

For extended storage out of their original packaging, it is recommended that the LEDs be stored in a sealed container with appropriate desiccant or in desiccators with nitrogen ambient.

2. Precautions in handling:

- When soldering, leave 2mm of minimum clearance from the resin to the soldering point.
- Dipping the resin to solder must be avoided.
- Correcting the soldered position after soldering must be avoided.
- In soldering, do not apply any stress to the lead frame particularly when heated.
- When forming a lead, make sure not to apply any stress inside the resin.
- Lead forming must be done before soldering.
- It is necessary to cut the lead frame at normal temperature.

3. Peak Forward Current:

Condition for is IFP pulse : Pulse Width

1%.

4. Caution in ESD:

Static Electricity and surge damages the LED. It is recommend to use a wrist band or anti-electrostatic glove when handling the LED. All devices, equipment and machinery must be properly grounded.


Part No.	LG-05IR4T94C-557F -T
----------	----------------------

Page3 of 9

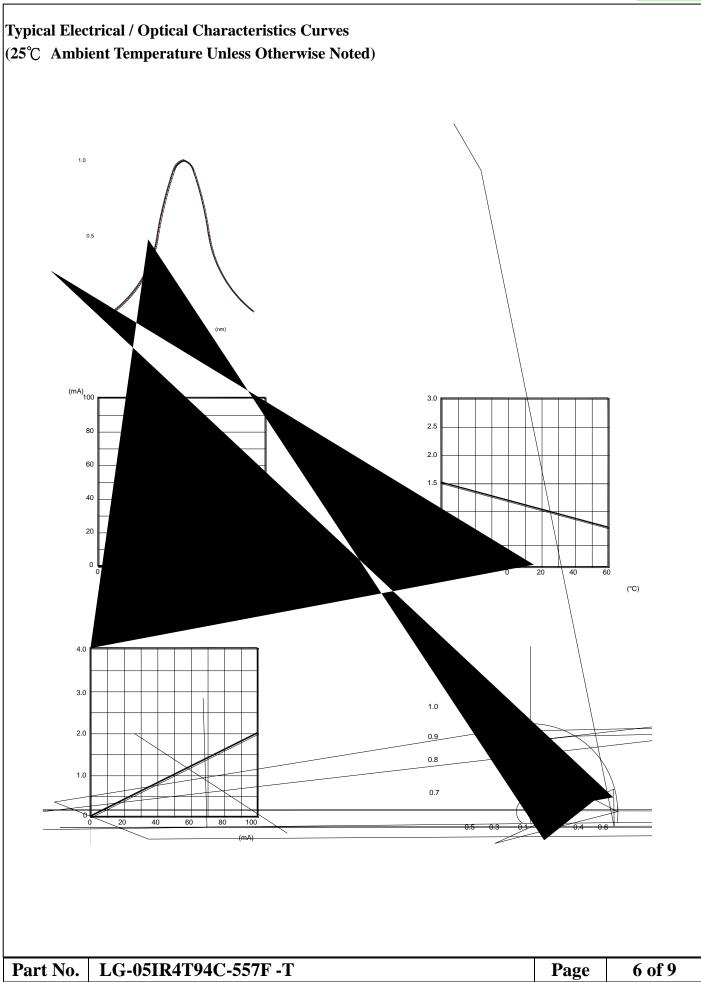


Electrical Optical Characteristics at Ta=25°C Unit

Parameter	Symbol	Min.	Тур.	Max.	Unit	Test C	ondition
Radiant Intensity	Ie	185	240	312	mW/sr	I _F =50mA	(Note 1,3)
Viewing Angle	1/2						
Part No. LG-05IR47	Г94С-557F -Т					Page	4 of 9








LIGH

Part No.	LG-05IR4T94C-557F -T	Page	7 of 9





PACKAGE

All dimensions are in millimeters. Tolerance is ±0.20mm unless otherwise noted.

			_	Label		
Packa	ging Unit	Quantity				
	Cardboard Box	2				
						-
Part No.	LG-05IR4	4T94C-557F -T		Page	9 of 9	