



SL-T4234IRC150-L325 **DATA SHEET**

 SPEC. NO.
 : SZ18071601

 DATE
 : 2021/03/19

 REV.
 : B/4

Approved By: Checked By: Prepared By:

Part No. SL-T4234IRC150-L325 Page 1 of 9	Part No.
--	----------

LIGHT ELECTRONICS CO., LTD. Part No. | SL-T4234IRC150-L325 2 of 9 Page



LIGHT ELECTRONICS CO., LTD.



Absolute Maximum Ratings at Ta=25

Parameter	MAX.	Unit
Power Dissipation	150	mW
Continuous Forward Current	100	mA
Peak Forward Current*3	1.0	A
Reverse Voltage	5	V
Electrostatic Discharge (HBM)*5	2000	V
Moisture Sensitivity Level*1	5a	
Operating Temperature -40 to +85		5
Storage Temperature -40 to + 100		
IR Reflow Temperature*4 260 for 10 Seconds MA		

1. Storage:

- (1). Storage requirements before vacuum bag opened: Temperature<30 , Humidity<65%RH;
- (2). Check air leakage and vacuum bag damage before opened. If there is any issue found, check the humidity indicator card immediately after bag opened:
 - a. If color changes on "10% circle" of the humidity indicator card only and not the circles of 20% and above, components can be used without additional handling;
 - b. If color changes on both 10% and 20% circles but not the circles of 30% and above, components must be dehumidified according to the conditions of bullet (5);
 - c. If color changes on 10%, 20%, and 30% circle or above, the product should be returned to the supplier for high temperature dehumidification;
- (3). After bag opened, manual soldering or reflow process must follow the following requirements:
 - a. Complete soldering / reflow within 24 hours;
 - b. Requirements of working environment: Temperature < 30 , Humidity < 60% RH;
- (4). If the working condition is outside (3)a or (3)b requirement, the components must be dehumidified according to the conditions of bullet (5);
- (5). Low temperature dehumidification: temperature 60±5 , 24 hours;
- (6). Shelf life: 60 days. If it's over 60 days from the production date on the package label, the components must be dehumidified according to the condition of bullet (5). If customer is unable to dehumidify, return components to LIGHT for dehumidification.

2. Cleaning:

Use alcohol-based cleaning solvents such as isopropyl alcohol to clean the LED if necessary.

3. Peak Forward Current:

Condition for is IFP pulse:

Part No.	SL-T4234IRC150-L325	Page	3 of 9
----------	---------------------	------	--------

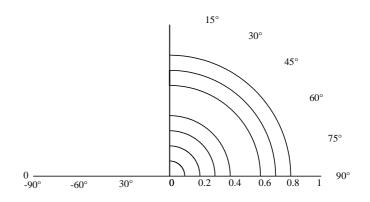


LIGHT ELECTRONICS CO., LTD.



Typical Electrical / Optical Characteristics Curves

(25 Ambient Temperature Unless Otherwise Noted)



Part No. | SL-T4234IRC150-L325 | Page | 5 of 9



7 of 9 LG-QR-R009-01 Part No. | SL-T4234IRC150-L325 Page

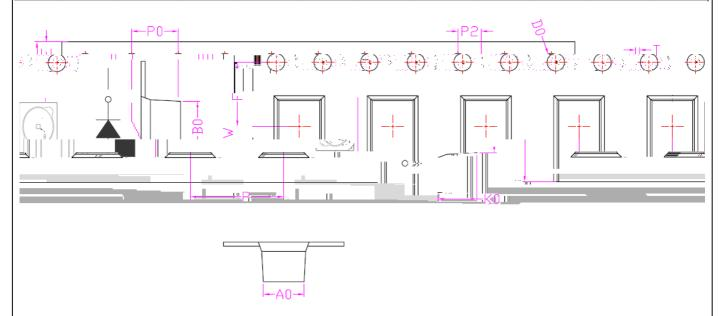


LIGHT ELECTRONICS CO., LTD.



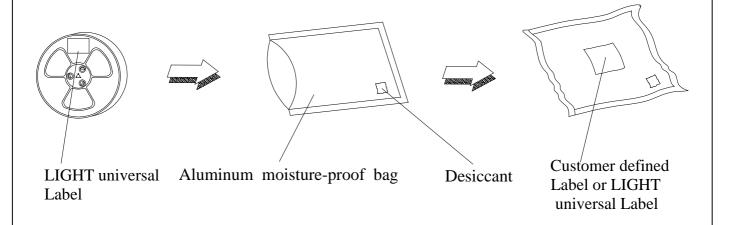
Carrier Tape Specifications (Loaded Quantity: 2200pcs/reel)

ITEM	W	A0	ВО	КО	Е	F	D0	P	P0	P2	T
DIM	12.00	3. 50	4. 40	3. 40	1.75	5. 50	1.50	8.00	4.00	2.00	0.35
TOLE	+0. 30 -0. 30	+0. 10 -0. 10	+0. 15 -0. 15	+0. 10 -0. 10	+0. 10 -0. 10	+0. 10 -0. 10	+0. 05 -0. 05				



Note: Tolerance unless mentioned is ± 0.1 mm; Unit = mm

Moisture Resistant Packaging



Part No. SL-T4234IRC150-L325 Page 8 of 9	Part No.
--	----------